

STANDARD FEATURES

¥ HESTAN

INSULATED SINK



· Heavy gauge stainless steel construction

• Fully Insulated and seamless sink with large drain hole for mounting disposer (disposer not included)

· Removable insulated Ice Bin with stainless sliding cover

• Cutting board included on GRC30 & GRCHS30 models

• Speed Rail included with GRC30 & GRCHS30 models

Slim Marquise[™] accented speed rail included with GIS30 & GISHS30


Optional insulated Ice Bin storage



Full Size Drain for Disposal Option



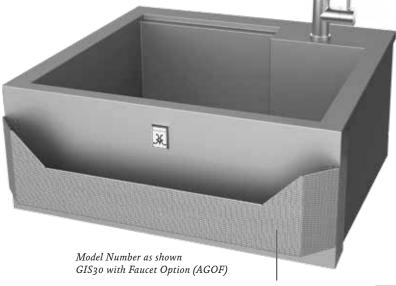
10 year warranty on faucet





• Insulated Ice Bin AGIB available as an accessory on GIS30 & GISHS30 models.

• Outdoor-rated Stainless Steel Faucet with pull-out spray features 10 year warranty included on GRC30 & GRCHS30 models



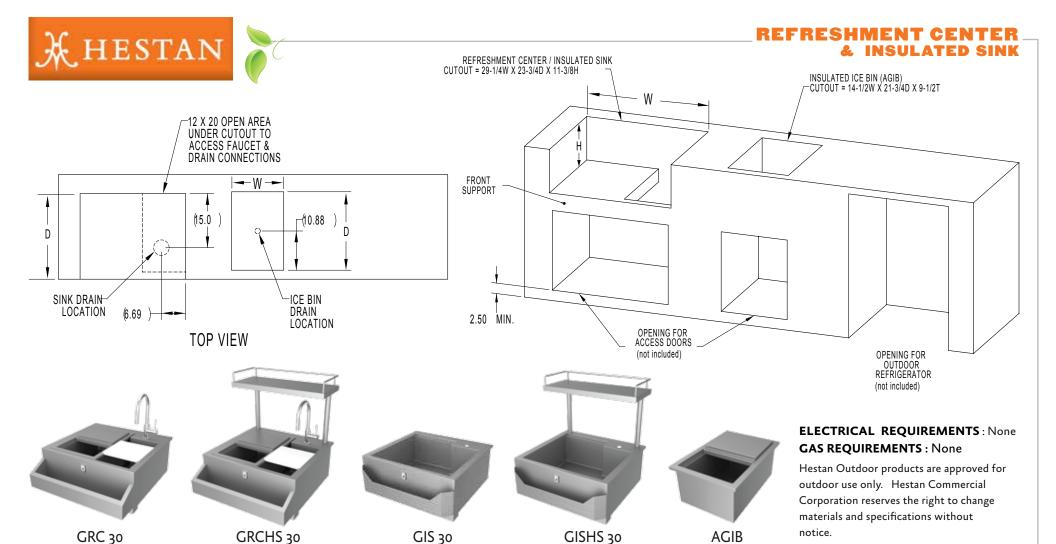
Slim Marquise[™]Accented Speed Rail



GRCHS30

OPTIONS & ACCESSORIES

- Carbon Fiber Vinyl Cover
- Motion Sense LED Light (AGLED19)



All Models	Description	Cut W(in.)	tout Dimensio D(in.)	ons H(in.)	Weight
GRC 30	Assy. Refreshment Center, 30"	29- ¹ /4	24 ⁻⁵ /16	12	120
GRCHS30	Assy. Refreshment Center, High Shelf, 30"	29- ¹ /4	24 ⁻⁵ /16	12	152
GIS 30	Assy., Insulated Sink, 30"	29-1/4	24 ⁻⁵ /16	12	73
GISHS30	Assy., Insulated Sink, High Shelf, 30"	29-1/4	24 ⁻⁵ /16	12	96
AGIB	Ice Bin, Insulated Sink, 16"	14- ¹ /2	21-3/4	12	41

Accessories	Description / Notes		
AGSR	Speed Rail 30"	/ Included with GRC30 & GRCHS30	
AGOF	Faucet, Hot/Cold, Single Handle with Pullout Spray	/ Included with GRC30 & GRCHS30	
AGLED19 Light, LED, Motion Sense, Stick on, Rechargable with USB Cable			





