

The originator of professional performance for your home brings you a taste of Italy you can enjoy every day.



INTRODUCING VIKING TUSCANY





Florence, Italy is known for outstanding food, delicious wine, impeccable design, and attention to detail. Combining Italian design with Viking Professional performance, the Tuscany range was born in the heart of Italy. These sophisticated new Italian Provincial ranges are sized and featured to meet the needs of American architecture and lifestyles. Incorporating the highest quality materials and unsurpassed reliability Viking is known for, Viking Tuscany is offered in multiple configurations and options to meet the most discriminating tastes.





TUSCANY RANGES - 48" WIDE

- Five different top configurations
 - TVDR4806B 6 gas burners
 - TVDR4804G 4 gas burners; electric griddle
 - TVDR4804I 4 gas burners; 2 induction elements
 - TVDR4802GI 2 gas burners; electric griddle; 2 induction elements
 - TVDR4804F 4 gas burners; French top

COOKING FEATURES

- High performance burners provide fast boil times and a gentle simmer
 - 20,000 BTU 8,500 BTU high burner ratings
- Stainless steel burner pan
- Electronic single point, spark ignition/re-ignition on all burners
- Porcelain coated cast iron burner grates
- Optional surface configurations
 - Machined steel griddle/simmer plate (with grease collection drawer)
 - Cast iron French top
 - Induction elements
- 3.8 cu ft. electric oven (left oven)
 - 25 3/4"W. x 13"H. x 19 5/8" D.
 - Stainless steel oven cavity
 - Six rack positions with two oven racks including one TruGlide™ Rack
 - Eight cooking functions Bake, Convection Bake, Tru Convection,
 Low Broil, High Broil, Convection Broil, Defrost, Proof
 - Two oven lights
- 2.4 cu ft. oven (right oven)
 - 11 5/8"W. x 18 1/4"H. x 19 5/8"D.
 - Convection bake
 - Side swing oven door
 - One oven rack
- Storage drawer for baking pans with soft-close glides
- Polished chrome die cast knobs





















TUSCANY RANGE - 36" WIDE

- Two different top configurations
 - TVDR3604B 4 gas burners
 - TVDR3602G 2 gas burners; electric griddle

COOKING FEATURES

- High performance burners provide fast boil times and a gentle simmer
 - 20,000 BTU 8,500 BTU high burner ratings
- Stainless steel burner pan
- Electronic single point, spark ignition/re-ignition on all burners
- Porcelain coated cast iron burner grates
- Optional surface configurations
 - Machined steel griddle/simmer plate (with grease collection drawer)
- 3.8 cu ft. electric oven
 - 25 3/4"W. x 13"H. x 19 5/8" D.
 - Stainless steel oven cavity
 - Six rack positions with two oven racks including one TruGlide[™] Rack
 - Eight cooking functions Bake, Convection Bake, Tru Convection, Low Broil, High Broil, Convection Broil, Defrost, Proof
 - Two oven lights
- Full width storage drawer for baking pans with soft-close glides
- Polished chrome die cast knobs









TUSCANY RANGE TOP CONFIGURATIONS

TVDR3602G

2 units ganged to create a 72" unit





TUSCANY WALL HOODS - 18"H. / 24"D.

- TVWH360 36"W.
- TVWH480 48"W.
- Canopy only; must also purchase interior or exterior ventilator kit, sold separately
- Backlit LED knobs extend and illuminate to control lighting level and ventilation speed
- Dimmable LED lighting is energy efficient and easily replaceable
- Heat lamps standard (250 watt heat lamp bulb not included)
- Dishwasher-safe commercial-type SS baffle filters with handles
- Separate removable grease trough for easy cleaning
- Heat sensor automatically turns ventilator on full power when temperatures reach uncomfortable levels
- Virtually seamless stainless steel canopy interior for easy cleaning

TUSCANY DUCT COVERS FOR WALL HOODS

- TDCW36 36"W.
- TDCW48 48"W.
- For use with all TVWH models
- Extends height of hood 12"H. to conceal duct; 12"D.



TUSCANY DISHWASHER DOOR PANEL KIT

- TVDDP24 24"W.
- For use with all FDW model dishwashers (sold separately)

WARRANTY HIGHLIGHTS

- Viking Signature Warranty
 - Two-year full complete product
 - Ninety-day full cosmetic parts such as glass, painted items, and decorative items
- Ninety-day No Quibble Guarantee
 - Viking will repair or replace your product no questions asked – in the unlikely event you have a service call within the first 90 days of purchase due to a manufacturing defect

COLOR FINISHES FOR RANGES, HOODS, AND DISHWASHER PANEL

Dark Blue (DB), Antique White (AW), and Graphite Black (GB)

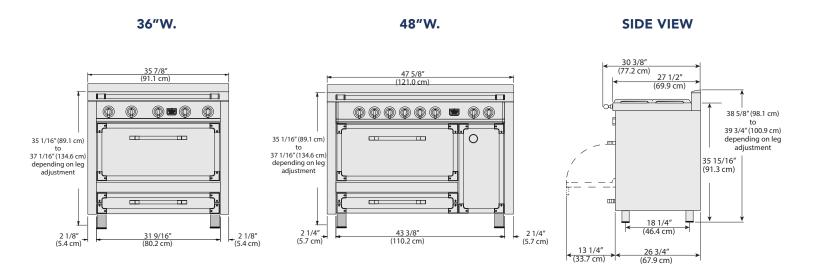
TRIM FINISH

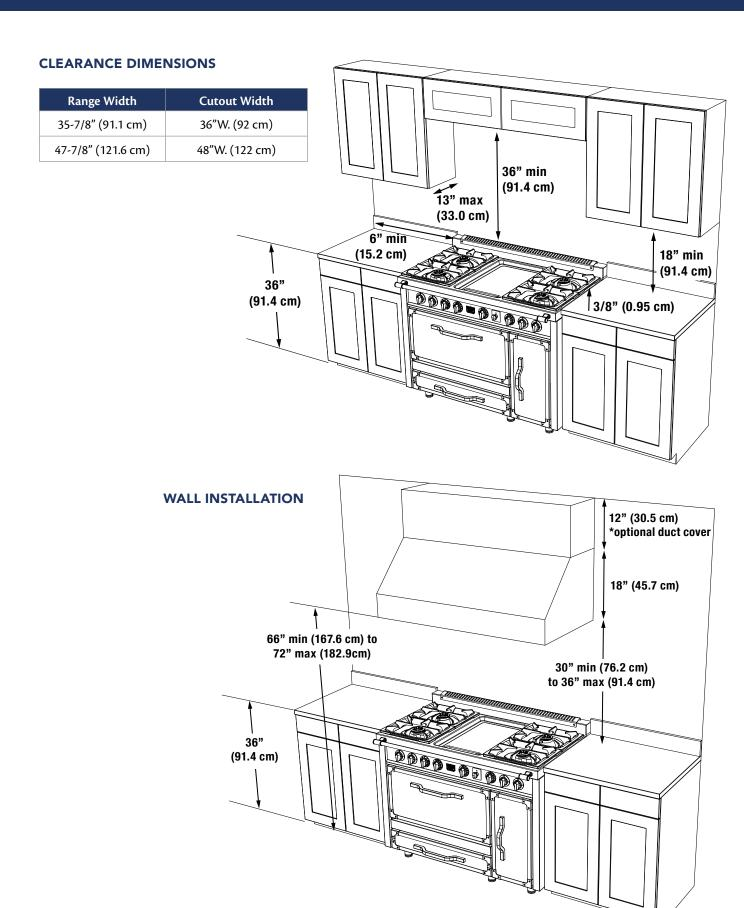
Polished Chrome





	TUSCANY DUAL FUEL RANG	GES
Description	36" W.	48" W.
Overall width	35-7/8" (91.1 cm)	47-7/8" (121.6 cm)
Overall height from bottom To top of side trim Leg adjustment	35-7/8" (91.1 cm) min to 36-5/8 (93.0 cm) max 3/4" (1.9 cm)	
Overall depth from rear To end of side panel To front of door To end of towel bar To end of door handle	26-3/4" 30-3/8"	((67.9 cm) ((67.9 cm) ((77.2 cm) ((35.2 cm)
Additions to Base Height To top of island trim	add 4"	(10.2 cm)
Gas requirements		residential 1/2" (1.3 cm) ID gas service line. t is field convertible with optional accessory conversion kit.
Electrical requirements	40 amp	50 amp
	See install guide f	or more information
Maximum amp usage	240V - 18.75 amps / 208V - 21.6 amps	240V - 42.5 amps / 208V - 49.0 amps
Surface ratings	See illustra	ation on pg 7.
Oven interior width	25-3/4" (65.4 cm)	LH 25-3/4" (65.4 cm) RH 11-5/8" (29.5 cm)
Oven interior height	13" (33.0 cm)	LH 13" (33.0 cm) RH 18-1/4' (46.4 cm)
Oven interior depth	19-5/8" (49.8 cm)	LH 19-5/8" (49.8 cm) RH 19-5/8" (49.8 cm)
Oven volume Overall AHAM	3.8 cu. ft.	LH 3.8 cu. ft. RH 2.4 cu. ft.
Approximate shipping weight	300 - 340 lbs (135 - 153 kg)	470 - 510 lbs (212 - 230 kg)





TUSCANY 18"H. HOODS			
Description	36" W.	48" W.	
Duct cover width	35-7/8" (91.1cm)	47-7/8" (121.6 cm)	
Duct cover depth	12" (30.5 cm)		
Duct cover height	12" (30.5 cm)		
Number of lights	2	3	
Number of filters	2	3	
Heat lamps	1	2	
Interior ventilator kits	VINV300/600/1200	VINV1200	
Exterior ventilator kits	DEV900/1200*	DEV1200*/1500**	
In-line ventilator kits	DIL1200	DIL1200	
Interior duct size	7"/10" (17.8/25.4 cm)	10" (25.4 cm)	
Exterior duct size	10" (24.5 cm)		
Interior—Maximum amps	4.2/5.2/8.2	10.8	
Exterior—Maximum amps	8.0/5.3	7.8/8.5	
In-Line—Maximum amps	5.3/7.2	9.6	

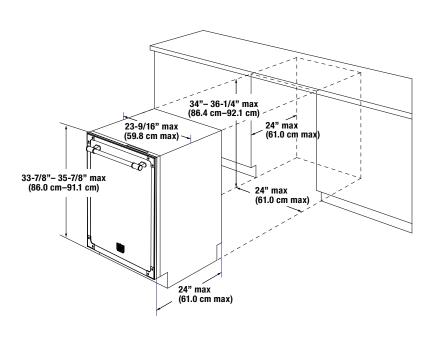
n)

Α	
36"W.	35 7/8" (91.1 cm)
48"W.	47 7/8" (121.6 cm)

	It is recommended that the	1,500 CFM ventilator	be used with longer	duct runs. Max duct run is 75 ft.
--	----------------------------	----------------------	---------------------	-----------------------------------

NOTE: Maximum amp rating for hoods includes recommended ventilator kit rating; All products must be hard wired with 2-wir.	5
with ground. An interior- or exterior-power ventilator kit must be purchased for installation with all 18"H. hoods.	

DISHWASHER		
Description	FDW Dishwashers	
Overall Width	23-9/16" (59.8 cm)	
Overall Height from Floor	33-7/8" (86.0 cm) minimum to 35 7/8" (91.1 cm) maximum	
Overall Depth	To front of door panel: 22 3/16" (56.4 cm)	
Cutout Width	24" (61.0 cm)	
Cutout Height	34" (86.4 cm) minimum to 36" (91.4 cm) maximum	
Cutout Depth	24" (61.0 cm	
Electrical Requirements	12.0 amps, 115V/60Hz; 4" (120cm) electrical cord with 3-prong plug supplied with unit	
Water-Heating Element Rating	1240 watts	
Inlet Water Temperature	120°F (49°C) required	
Drain Hose	6.4' (1.9m) drain hose provided	
Drain Hose High Loop Required	Height from floor – 28" (71.0 cm)	
Approximate Shipping Weight	97 lb. (44 kg)	



Viking Range, LLC 111 Front Street Greenwood, Mississippi 38930 USA For product information, call 1-888-845-4641 or visit vikingrange.com.

© 2016 VIKING RANGE, LLC. ALL RIGHTS RESERVED.

F80150B 0416