

Dual Fuel Ranges Product Dimensions

RDU-48, RDU-36, RDU-30 RDV-48, RDV-36, RDV-30

RDU-48, RDV-48



RDU-36, RDV-36

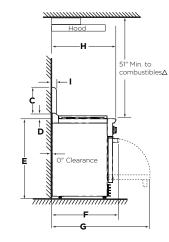


RDU-30, RDV-30



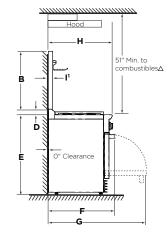
Standard Installation:

using the appropriate range mount Standard backguard model: BGRU2-1548, BGRU2-1536, BGRU2-1530



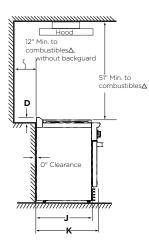
 Δ As defined in the "National Fuel Gas Code" (ANSI Z2231, latest edition). The horizontal surfaces of the cooktop trim must not be below countertop level.

Full Backguard Installation: using the appropriate wall mount Full backguard model: BGRU-3048, BGRU-3036, or BGRU-3030



Island Installation:

using the integral island trim only



Important! If using the island trim only, a 12" clearance is required between the back of the range and a combustible surface (above the cooking surface). If the clearance is less than 12", the back wall must be non-combustible and made of heat-resistant material.

Product Dimensions (inches)

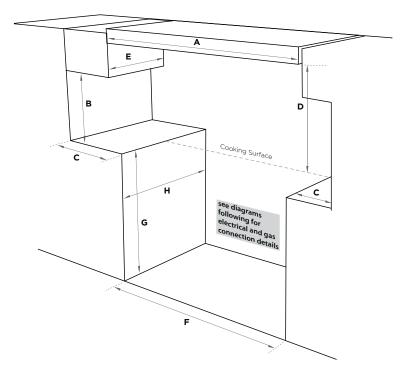
		RDU-48 RDV-48	RDU-36 RDV-36	RDU-30 RDV-30
A	Width of product	47 - ⁷ / ₈ "	35 - %"	29 - 7/8″
в	Height of full backguard	26 - 1/2"	26 - 1/2"	26 - 1⁄2″
с	Height of standard backguard	11 - "3⁄32"	11 - 13⁄32″	11 - 13/32″
D	Height of integral island trim	3 - 1/2"	3 - ½″	3 - 1/2"
E	Height of product (from floor to cooktop trim, excluding grates and island trim)	min. 35 - ¾" max. 36 - ¾"	min. 35 - ¾" max. 36 - ¾"	min. 35 - ¾" max. 36 - ¾"
F	Maximum depth from wall to front of product (including handle)	30 - ¼″	30 - ¼″	30 - ¼″
G	Maximum depth from wall to front of product with door open	46 - 11/16″	46 - "/16"	46 - 11/16″
н	Maximum depth from wall to front of product (excl. handle and knobs)	29"	29″	29″
I	Depth of standard backguard	13/16″	¹³ ⁄ ₁₆ ″	¹³ ⁄16″
I1	Depth of full backguard	1 - 5/16″	1 - 5/16″	1 - 5/16″
J	Depth from wall to front of range side panel	25″	25″	25″
ĸ	Depth of product from wall to oven door front (excl. handle)	27 - ½″	27 - ½″	27 - ½″

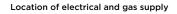
dcsappliances.com P. 888-936-7872 dcsappliances.ca

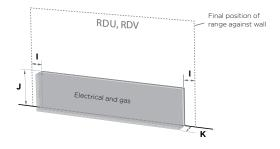


Dual Ruel Ranges Cabinetry Dimensions

RDU-48, RDU-36, RDU-30 RDV-48, RDV-36, RDV-30







Cabinetry Dimensions (inches)

		RDU-48 RDV-48	RDU-36 RDV-36	RDU-30 RDV-30
A	Minimum width of ventilation hood installed above range	48″	36″	30″
в	Minimum vertical distance between countertop and cabinet extending above counter	18″	18″	18″
с	Minimum clearance from left and right edge of range to nearest vertical combustible surface	12″	12"	12″
D	Minimum clearance from cooking surface to: - combustible surface centered above the cooking surface - non-combustible surface centered above the cooking surface	51″ 30″	51″ 30″	51" 30"
E	Maximum overall depth of overhead cabinetry	13″	13″	13″
F	Width of cabinetry opening	48″	36″	30″
G	Maximum height from floor to countertop: - with range levelling legs fully retracted - with range levelling legs fully extended	35 - ¾" 36 - ¾"	35 - ¾" 36 - ¾"	35 - ¾" 36 - ¾"
н	Maximum depth from wall to cabinet front	25″	25″	25″
I	Distance from either edge of range to supply area	1 - ½"	1 - 1⁄2″	1 - 1⁄2″
ſ	Height of gas and electrical supply areas (from floor)	6″	6″	6″
к	Depth of supply areas (ie maximum protrusion of gas connection from wall)	2″	2"	2"