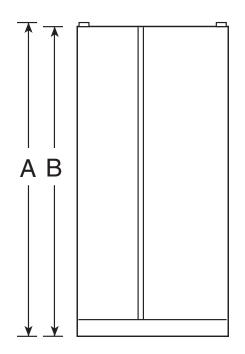
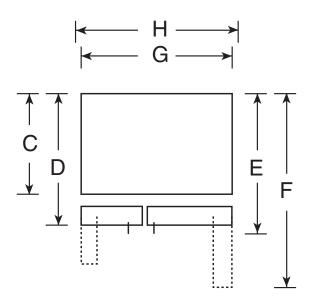


PSH23PGR – GE Profile Arctica CustomStyle™ ENERGY STAR® 22.6 Cu. Ft. Side-By-Side Refrigerator with Dispenser

Dimensions (in inches)





Overall Dimensions	Height to top of hinge (in.) A	69-1/4
	Height to top of case (in.) B	68-3/4
	Case depth without door (in.) C [†]	23-7/8
	Case depth less door handle (in.) D [†]	26-3/4
	Case depth with door handle (in.) E [†]	28-5/16
	Depth with fresh food door open 90° (in.) \mathbf{F}^{\dagger}	45-9/16
	Width (in.) G	35-3/4
	Width with door open 90° with door handle (in.) H	37-5/16
Air Clearances	Each side (in.)	1/8
	Top (in.)	1
	Back (in.)	1

†Water hook-up fits in back air clearance when calculating installation depth. If installed against a wall, allow clearance of 14-3/16" on freezer side to remove ice bin.

To remove fresh food pans, remove door bins.

Clearance required to remove fresh food full-size pan without disassembling: 18-15/16."

Plus, allow additional space for any necessary leveling adjustments.



Total volume and shelf area are calculated by the Association of Home Appliance Manufacturers' standards.



As an ENERGY STAR® partner, GE has determined that this product meets the ENERGY STAR guidelines for energy efficiency.






For answers to your Monogram,® GE Profile™ or GE® appliance questions, visit our website at GEAppliances.com or call GE Answer Center® service, 800.626.2000.



PSH23PGR – GE Profile Arctica CustomStyle™ ENERGY STAR® 22.6 Cu. Ft. Side-By-Side Refrigerator with Dispenser



Specification Revised 7/04

Features and Benefits

- CustomStyle[™] configuration Offers a built-in look without the built-in expense
- ClimateKeeper2[™] System Keeps food fresher longer, while protecting ice from odor transfer, with its unique dual-evaporator system
- CustomCool™ Technology With Full Extension Slides Chills in minutes, thaws in hours and keeps foods fresher, longer
- Upfront Electronic Digital Display Clearly displays exact temperatures for the fresh food and freezer compartments
- Integrated Ice[™] System Frees up valuable freezer space. It tilts down, providing easy access to cubed ice
- LightTouch! tall dispenser with child lock and door alarm Delivers chilled water, cubed ice or crushed ice at the slightest touch
- Slide 'n Store Full-Extension Freezer Baskets Extends 12" to 16" beyond the cabinet, providing easy access to contents
- FrostGuard[™] Technology Reduces freezer burn so foods retain their texture and flavor
- Model PSH23PGRBB Black on black
- Model PSH23PGRCC Bisque on bisque
- Model PSH23PGRWW White on white

