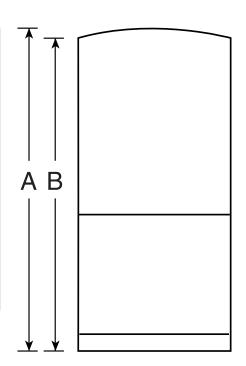
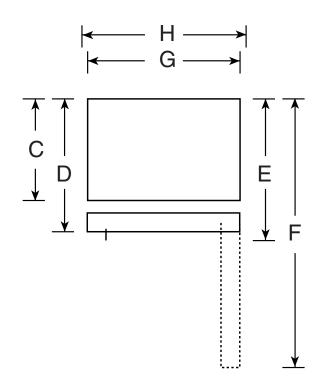
GDE23ETE

GE® ENERGY STAR® 23.1 Cu. Ft. Bottom-Freezer Refrigerator

Dimensions and Installation Information (in inches)

Overall Dimensions	Height to top of hinge (in.) A	68-1/2
	Height to top of case (in.) B	67-3/4
	Case depth without door (in.) C	28-1/4
	Case depth less door handle (in.) D	32-3/8
	Case depth with door handle (in.) E	34-3/8
	Depth with fresh food door open 90° (in.) F	62-3/4
	Width (in.) G	32-3/4
	Width with door open 90° inc. door handle (in.) H	36
Air	Each side (in.)	1/8
	Top (in.)	1
	Back (in.)	2





For answers to your Monogram,® GE Profile™ or GE® appliance questions, visit our website at ge.com or call GE Answer Center® service, 800.626.2000.







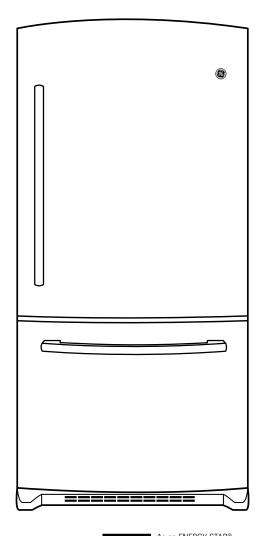


GDE23ETE

GE® ENERGY STAR® 23.1 Cu. Ft. Bottom-Freezer Refrigerator

Features and Benefits

- 33" wide
- Upfront temperature controls Easy-to-use controls regulate both fresh food and freezer sections
- Adjustable humidity drawers Keep fruits and vegetables fresh
- Adjustable glass shelves A variety of shelf configurations provide additional options for food storage
- Two-level freezer baskets Baskets allow easy access to frozen foods
- Factory-installed icemaker Refrigerator comes ready to automatically create ice
- Model GDE23ETEWW White
- Model GDE23ETEBB Black





partner, GE has determined that this product meets the ENERGY STAR guidelines for energy efficiency.