FRIGIDAIRE

Home Comfort

FRS22PYS1



FRS22PYW21 Indoor





FRS22PYC2¹ Outdoor

Signature Features

Effortless™ Temperature Control

Our air conditioners maintain the preset room temperature, so you will remain comfortable at all times.

Remote Control

Allows you to precisely control the temperature and fan speed from across the room

Ready-Select™ Controls

Easily select options with the touch of a button.

Effortless™ Clean Filter

Our anti-microbial filter cleans the air, removing harmful bacteria.

Ductless Mini-Split Air Conditioner/Heat Pump

Product Dimensions Evaporator (Indoor) Model

 Height
 12-7/16"

 Width
 39-11/16"

 Depth
 8-5/8"

Product Dimensions Condenser (Outdoor) Model

 Height
 31-1/8"

 Width
 36-1/4"

 Depth
 14-5/8"

More Easy-To-Use Features

Energy and Cost Savings

A split system helps avoid the energy losses that normally come with ductwork. This loss can amount to up to 40% due to leaks, tears and long lengths.

Inverter Technology

Allows the unit to maintain room temperatures while operating at a lower and guieter speed.

Multi-Speed Fan

Features three different fan speeds, for more cooling flexibility.

Sleep Mode

Quiet operation keeps you cool without keeping you awake. Plus, Sleep Mode gradually increases room temperature after being activated.

Quickly Cools

Turbo Mode for that quick cool-down when you first turn it on

Comfort Control Design

Easily control the direction of your cool air, wherever your unit is.

Effortless™ Restart

Automatically resumes operating at its previous settings when power is restored to your unit.

Heat Pump

Our versatile unit offers the capability and capacity to provide the heat required to hold the desired temperature.

24 Hour On/Off Timer



ENERGY STAR®

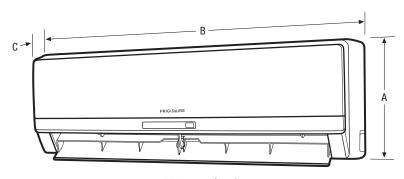
Performance	BTUs
Cool	21,500
Heat	26,600

¹Photo may not represent actual model.

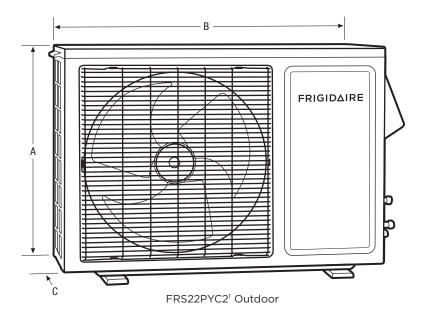
FRIGIDAIRE.

Model Numbers	
System Model Number	FRS22PYS1
Indoor Unit Part Number	FRS22PYW2
Outdoor Unit Part Number ¹	FRS22PYC2
Performance	
	21 500
BTU (Cool)	21,500
BTU (Heat Pump)	26,600
Cooling Area (Sq. Ft.)	1,430
SEER (Air Conditioner)	18
HSPF (Heat Pump)	10.2
Inverter Technology	Yes
Electrical	
Volts	230/208
Amps (Cool) Indoor/Outdoor	0.5/7.9
Watts (Cool) Indoor/Outdoor	38/1,835(320-2,530)
Amps (Heat) Indoor/Outdoor	0.5/12.3
Watts (Heat) Indoor/Outdoor	38/2,800 (340-2,800)
Fuse (Amps) Indoor/Outdoor	3.15/25
Features	
Controls	Ready-Select™ Controls
Fan Speeds (Cool/Fan/Heat)	4/3/4
Low Voltage Start-Up	Yes
Turbo Fan	Yes
Auto Fan	Yes
Energy Saver	Yes
Sleep Mode	Yes
24 Hour On/Off Timer	Yes
Remote Control	Full-Function
Air CFM (High/Med/Low) Indoor	276/242/107
Air Direction Control (Vert./Horz.)	Yes/Yes
Air Discharge (Full-Width)	Bottom
Filter Type	Antimicrobial Mesh
Filter Access	Slide-Out
Air Direction Control - Horizontal	Manual
Air Direction Control - Vertical	Swing
dB (Indoor) (High/Med/Low)	44/40/35
dB (Outdoor)	56
Warranty ²	Yes
Included Accessories	
Drain Kit (Outdoor Unit)	Yes
Installation Plate (Indoor Unit)	Yes
Line Set (Indoor Unit)	Yes
Remote Holder (Indoor Unit)	Yes
Certifications	
ENERGY STAR*	Yes
Performance	ARI
Specifications	
Refrigerant	R410a
Shipping Weight (Approx.)	132
Simpling Meight (Approx.)	132

¹Includes 16.4 ft. line set.



FRS22PYW21 Indoor



NOTE: For planning purposes only. Always consult local and national electric codes. Refer to Product Installation Guide for detailed installation instructions on the web at frigidaire.com.



Product Dimensions	
Indoor -	
A-Height	12-7/16"
B-Width	39-11/16"
C-Depth	8-7/8"
Max. Wall Thickness	18"
Outdoor -	
A-Height	31-1/8"
B-Width	36-1/4"
C-Depth	14-5/8"

¹Illustration may not represent actual model.

All refrigeration and electrical work must be performed by a certified and licensed refrigeration technician for full parts and labor warranty validation. Insulated line sets and control wires are required and available for Frigidaire split systems in 16.4 ft. length. Each line set is equipped with flare nuts on both ends. Each system requires one line set for each indoor unit installed.

Accessories information available on the web at **frigidaire.com**

²Warranty 5 year sealed system/1 year full parts and labor.

Ductless Mini-Split System Air Conditioners Servicer Technical Data Sheet

FRIGIDAIRE

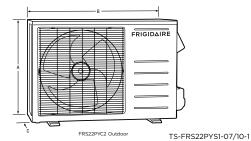
FRS22PYS1

POWER	
Circuit Amps	14.0/12.8 A
Maximum Fuse Size	25 A
CAPACITIES	
Cooling	21500 Btu
Amps	9.05/8.19 A
Watts	1790 W
Min/Max Cooling	9600/25000 Btu
SEER	18
EER	12
Low Ambient Temperature	5° F ≤ T ≤ 115° F
Voltage/Frequency/Phase	208V\230V /60Hz/1P
Dehumidification	5.28PT/H
INDOOR UNIT	
Sound Rating	48/44/40/35dB (A)
Net Weight	35.27 lb
Shipping Weight	46.3 lb
Dimensions (H x W x D)	12.4" × 39.68" × 8.622"
Full Loaded Amps	0.47 A
Number of Fan Speeds	4
Fan Type	cross flow
RPM at High Speed)	1400 rpm
Motor Watts	35 W
Full Loaded Amps	0.45 A
Coil Type	aluminum fin & copper tube
Fin Type	window
Pipe Type	inner-wing
Fin Rows (FPI)	2
Tube Diameter	¢ 7.15 mm (9/32")
Drain Connection Size	¢ 16 mm (5/8")
FEATURES	
Controls	microprocessor
Remote Control	Icd wireless
Temperature Control	16-30° C
Timer	24 hr
Air Louvers	3 pieces
Horizontal	manual
Vertical	swing
Low Voltage Restart	built-in
Self-Diagnosis	yes
Quiet Operation	no
Air Filter	washable, anti-mold
COMPRESSOR	C-6RZ146H1A
Controls	twin rotary DC inverter
Remote Control	8.4 A
Temperature Control	41 A

REFRIGERANT SYSTEM	
Refrigerant	R410A
Ounces	63.49
Control	electric expansion valve
Lineset	16.4 ft
Maximum Height	49.2 ft
Maximum Line length	98.43 ft
Discharge Vapor Line (od)	Φ 6 mm (1/4")
Suction (od)	Φ 16 mm (5/8")
OUTDOOR UNIT	
Sound rating	≤ 56 dB (A)
Net Weight	119.04 lb
Shipping Weight	132.27 lb
Dimensions (H x W x D)	27.56" x 35.04" x 13.38"
Recommended Fuse	25 A
Minimum Amps	14 A
Running Current	14.0/12.8 A
Fan Type	Axial
Fan Diameter/Number of Speeds	20.47"-2
Drive Type	dc motor
Motor Watts	90 W
Number of Poles and RPM	2-780/500 rpm
CFM (High)	2500
Coil Type	aluminum fin & copper tube
Fin Type	flat
Pipe Type	innergroove copper
Fin Rows (FPI)	2
Tube Size	¢ 7.15 mm (9/32")
OPERATING RANGE	Indoor Air
	intake temp
Cooling	90° F db/wb
	41° F db/wb
Heating	81° F db/wb
	32° F db/wb
	Outdoor Air
	intake temp
Cooling	115° F db/wb
	41° F db/wb
Heating	75° F db/wb
	5° F db/wb
HEATING	
Total Capacity (BTU)	26000 Btu
	10.2
HSPF	
HSPF Amps	14.0/12.8 A
	14.0/12.8 A 14.0/12.8 A
Amps Max Amps	<u> </u>
Amps	14.0/12.8 A

PRODUCT DIMENSION	S
Indoor -	
A - Height	12-7/16"
B - Width	39-11/16"
C - Depth	8-7/8"
Max. Wall Thickness	18"
Outdoor -	
A - Height	31-1/8"
B - Width	36-1/4"
C - Depth	14-5/8"





Ductless Mini-Split System Air Conditioners Submittal Sheet

FRIGIDAIRE.

FRS22PYS1

Job:	Reference:	Construction:
Location:	Approval:	Unit Number:
Engineer:	Date:	Drawing Number:
Submitted to:	Submitted by:	

POWER	
Circuit Amps	14.0/12.8 A
Maximum Fuse Size	25 A
CAPACITIES	
Cooling	21500 Btu
Amps	9.05/8.19 A
Watts	1790 W
Min/Max Cooling	9600/25000 Btu
SEER	18
EER	12
Low Ambient Temperature	5° F ≤ T ≤ 115° F
Voltage/Frequency/Phase	208V\230V /60Hz/1P
Dehumidification	5.28PT/H
INDOOR UNIT	
Sound Rating	48/44/40/35dB (A) B60
Net Weight	35.27 lb
Shipping Weight	46.3 lb
Dimensions (H x W x D)	12.4" x 39.68" x 8.622"
Full Loaded Amps	0.47 A
Number of Fan Speeds	4
Fan Type	cross flow
Motor Watts	35 W
Full Loaded Amps	0.45 A
COMPRESSOR	C-6RZ146H1A
Туре	twin rotary DC inverter
Amps	8.4 A
Locked Rotor Amps	41 A
HEATING	
Total Capacity (BTU)	26000 Btu
HSPF	10.2
Amps	14.0/12.8 A
Max Amps	14.0/12.8 A
Power Inputs	2750 W
Back Up Strip Heater	n/a
Outdoor Sound Rating	≤ 56 dB (A)

PRODUCT DIMENSIONS	
Indoor -	
A - Height	12-7/16"
B - Width	39-11/16"
C - Depth	8-7/8"
Max. Wall Thickness	18"
Outdoor -	
A - Height	31-1/8"
B - Width	36-1/4"
C - Depth	14-5/8"

OUTDOOR UNIT		
Sound Rating	≤ 56 dB (A)	
Net Weight	119.04 lb	
Shipping Weight	132.27 lb	
Dimensions (H x W x D)	27.56" x 35.04" x 13.38"	
Recommended Fuse	25 A	
Minimum Amps	14 A	
Running Current	14.0/12.8 A	
Drive Type	dc motor	
Motor Watts	90 W	
CFM (high)	2500	
FEATURES		
Controls	microprocessor	
Remote Control	Icd wireless	
Temperature control	16-30° C	
Timer	24 hr	
Air Louvers	3 pieces	
Horizontal	manual	
Vertical	swing	
Low Voltage Restart	built-in	
Self-Diagnosis	yes	
Quiet Operation	no	
Air Filter	washable, anti-mold	
REFRIGERANT SYSTEM		
Refrigerant	R410A	
Ounces	63.49	
_ineset	16.4 ft	
Maximum Height	49.2 ft	
Maximum Line length	98.43 ft	
Discharge Vapor Line (od)	Φ 6 mm (1/4")	
Suction (od)	Φ 16 mm (5/8")	

