

*	:	

Standard Features & Accessories

All models include

- Hidden touchpad electronic controls with digital temperature readout
- Inside temperature can be adjusted from 40 – 65°F
- TruProtect[™] system signals if door is left open or if temperature is out of set range
- Sabbath mode disables audible tones, LED display and lights
- Temperature can be displayed in either Fahrenheit or Celsius

- Capacity—24 bottles
- Six shelves cradle bottles horizontally to keep corks moist
- Shelves are coated to reduce vibration and hold bottles snugly in place
- Roller rack shelves glide in and out for easy access to stored bottles
 - Locks on shelf glides prevents shelves from being removed inadvertently
- Shelves can be removed to store magnum or larger bottles
- Ultraviolet-resistant tempered glass and black interior protect wine from harmful light
- Maple wood facings provide additional ultraviolet protection

- Low-intensity lighting displays wine with minimal heat and light output
- Interior light turns on by switch or when door is opened
- Keyed door lock provides protection for stored wines
- Low-E argon-filled glass doors
- Install as undercounter or freestanding unit
- Must be ordered right or left hinge. (As you face unit, RIGHT has hinge on right side and handle on left side; LEFT has hinge on left side and handle on right side.)

Model Options



VUWC1541 Professional

FINISH DETAILS FOR VUWC MODEL

- Clear glass doors
 - Stainless Steel (SS)—stainless steel frame around large window door, stainless steel handle with chromeplated brackets, black exterior cabinet, and black interior.



DowC1541 Designer

FINISH DETAILS FOR DUWC MODEL

- Clear glass doors
- Stainless Steel (SS)—stainless steel frame around large window door, stainless steel handle, black exterior cabinet, and black interior.



DFUW1541 Custom Panel

FINISH DETAILS FOR DFUW MODEL

- Clear glass doors
- Handle not included—opt for custom handle, or purchase a Viking Professional Series or Designer Series handle kit (see Installation Notes & Accessories).
- Accept 3/4"-thick custom wood frame
- See Custom Panels section for more information and additional specifications.

ORDERING INSTRUCTIONS

First specify model number, then specify door style ("C" for clear) immediately after model number (VUWC1541C). Next, specify hinge preference ("R" for right or "L" for left), and then color code (VUWC1541CRSS).



PLANNING AND DESIGN GUIDE VIKINGRANGE.COM • 1-888-VIKING1





¥	

Please see Installation Notes & Accessories for important information, including handle and trim kits.

Dimensions & Specifications

PRODUCT DIMENSIONS



VUWC1541 Professional

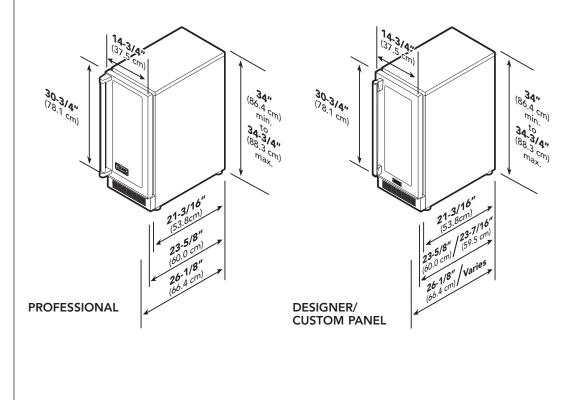


DUWC1541 Designer



DFUW1541 Custom Panel

See **Custom Panels** section for more information and additional specifications.



	VUWC1541	DUWC1541	DFUW1541
Overall width		14-3/4" (37.5 cm)	
Overall height (from botton	n)	34" (86.4 cm) min. to 34-3/4" (88.3 cm) max.	
Overall depth (from rear)			
To front of handle	26-1/8" (66.4 cm)	26-1/8" (66.4 cm)	Varies
With door open		37-3/16" (94.5 cm)	
Approx. ship weight		110 lbs. (49.5 kg)	



PLANNING AND DESIGN GUIDE VIKINGRANGE.COM • 1-888-VIKING1





Dimensions & Specifications

DOOR SWING



VUWC1541 Professional

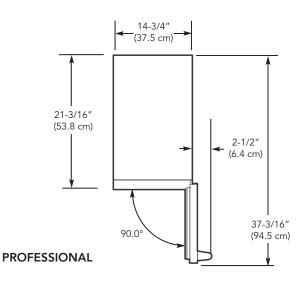


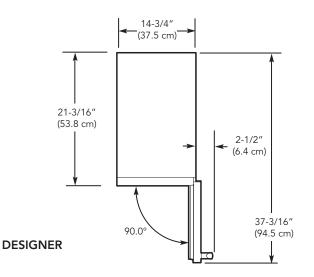
DUWC1541 Designer



DFUW1541 Custom Panel

See **Custom Panels** section for more information and additional specifications.







PLANNING AND DESIGN GUIDE VIKINGRANGE.COM • 1-888-VIKING1









Installation Requirements

ACCESS REQUIREMENTS



GAS Not applicable



ELECTRICAL

- Three-wire cord with grounded, three-prong plug attached to product
- 115 VAC/60 Hz; 15 amp dedicated circuit
- Maximum amp usage—3.0



PLUMBING Not applicable



VUWC1541 Professional

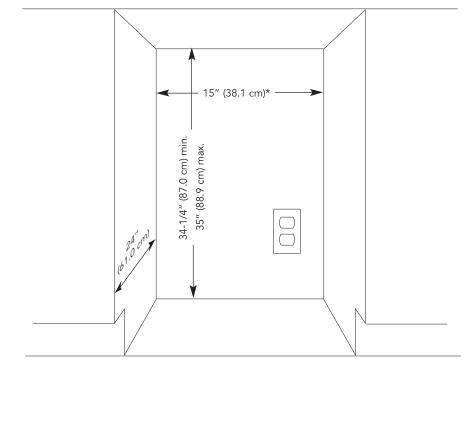


DUWC1541 Designer



DFUW1541 Custom Panel

See **Custom Panels** section for more information and additional specifications.



*15" (38.1 cm) width for cabinet only. If door is recessed between cabinets, cabinet cutout must be 15-1/4" (38.7 cm).

	All models	
Cutout width	15″ (38.1 cm)*	
Cutout height	34-1/4" (87.0 cm) min. to 35" (88.9 cm) max.	
Cutout depth	24" (61.0 cm)	







Installation Notes & Accessories

Handle Kits

- For use with custom panel 15"W. wine cellar
- For use on locally supplied custom panels
- Handles allow custom panel products to coordinate with other Professional & Designer products
- Kit includes one handle and installation hardware

Model	Description	Approx. ship wt. lbs. (kg)
PHK30-SS	Professional handle (Stainless Steel)	6 (2.7)
DDHK29-SS	Designer handle (Stainless Steel)	5 (2.3)

Trim

Stainless Steel (SS)

• Increases overall size of product to install in 18"W. cutout

Model	Description	Approx. ship wt. lbs. (kg)
TRIM-18	Trim for 18"W. cutout	5 (2.3)

Compliance Information $(\Psi_L)_{c}(\Psi_L)$

WARRANTY SUMMARY*

- Two-year full warranty—complete unit
- Six-year full warranty—sealed refrigeration system (includes compressor, condenser, dryer/strainer, evaporator, and connecting tubing)
- Twelve-year limited warranty—sealed refrigeration system
- Ninety-day limited warranty-cosmetic parts such as glass, painted, and decorative items

*For complete warranty see Use & Care Guide. Warranty valid on Viking products shipped within the United States and Canada.

