# Range-top





GRT604GW

## 60" RANGE-TOP FEATURES

140 Deg. Simmer – 19,000 BTU Power-Flo™ burners (sealed)\*

800 — 30,000 BTU Power-Wok<sup>тм</sup> burner\*

18,000 BTU Infra- $Q^{TM}$  infrared BBQ grill\*

18,000 BTU Thermo-Griddle  $^{\rm TM}$  - 3/8" thick thermostatically controlled griddle plate 30,000 BTU Double Thermo-Griddle  $^{\rm TM}$ 

BBQ grill sections includes Tru-Side<sup>TM</sup> channeling grates that reduce flare-ups\* Full extension drip trays on EZ-Glides\*

Stay-Cool<sup>TM</sup> die cast, chrome plated metal knobs\*

Auto-ignition/re-ignition on all sealed burners

Stainless steel BBQ grill and griddle covers come standard

Smooth-top continuous cast iron grates with easy to clean matte porcelain finish

### **AVAILABLE ACCESSORIES**

Conversion kits

Birch wood chopping blocks

CRK60 - Cabernet red knobs

P60SLB – 9" stainless steel wall mount low back

P60SHS – 19" stainless steel wall mount high shelf

Wok ring

## COMPLIMENTARY PRODUCTS

PSVH60HL -60" Performance Series vent hood w/ 600 CFM blower + heat lamps + lights PSVH60L -60" Performance Series vent hood w/ 600 CFM blower + lights

Duct Covers

GRT24WK - 24" 30,000 BTU built in Power-Wok<sup>TM</sup> range-top GRT30Q - 30" 40,000 BTU built in Infra-Q<sup>TM</sup> infrared BBQ-grill

# SHIPPING WEIGHT

250-325 LBS

## **ELECTRICAL RATINGS**

VOLTAGE	CURRENT/POWER	FREQUENCY		
I20 VAC	IS AMP	60 HZ		

#### **GAS RATINGS**

	NATURAL GAS	PROPANE
Manifold pressure:	5.0" W.C.	10" W.C

#### **OTHER**

"0" clearance base cabinet installation

Field convertible to LP or NG depending on gas type

ETL certified for USA and Canada

2 years full parts and labor covers entire product (conditions apply)












GAS RANGE-TOP MODELS AVAILABLE



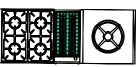
GRT606W - 60" 6 burner w/ 24" Power-Wok<sup>TM</sup> range-top



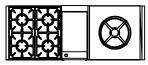
 $GRT606G - 60"\ 6\ burner\ w\slash\ 24"$  Thermo-Griddle  $^{\!\scriptscriptstyle\mathsf{TM}}$  range-top



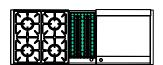
GRT606QG - 60" 6 burner w/ 12" Infra-Q $^{\text{TM}}$  + 12" Thermo-Griddle $^{\text{TM}}$  range-top



GRT604QW - 60" 4 burner w/ 12" Infra-Q<sup>TM</sup> + 24" Power-Wok<sup>TM</sup> range-top

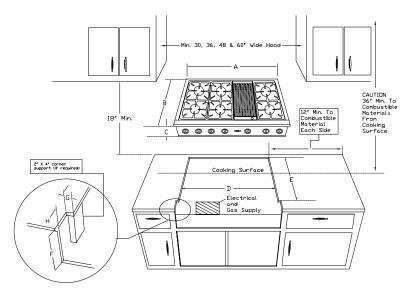


 $GRT604GW-60"\ 4\ burner\ w/\ 12"$   $Thermo-Griddle^{\mathsf{TM}}+24"\ Power-Wok^{\mathsf{TM}}\ range-top$ 



GRT604QG - 60" 4 burner w/ I2" Infra-Q $^{\text{TM}}$  + 24" Thermo-Griddle  $^{\text{TM}}$  range-top

# CABINET PREPARATION



MODELS	A	В	С	D	E	F	G	Н
GRT30 Models	29 7/8	27 1/8	8 1/4	28 15/16	23 1/8	7 1/2	1/2	2-1/2
GRT36 Models	35 7/8	27 1/8	8 1/4	35 15/16	23 1/8	7 1/2	1/2	2-1/2
GRT48 Models	47 7/8	27 1/8	8 1/4	46 15/16	23 1/8	7 1/2	1/2	2-1/2
GRT60 Models	59 7/8	27 1/8	8 1/4	58 15/16	23 1/8	7 1/2	1/2	2-1/2

