EW, EWO, MW, MWO, PW, & PWO Warming Ovens

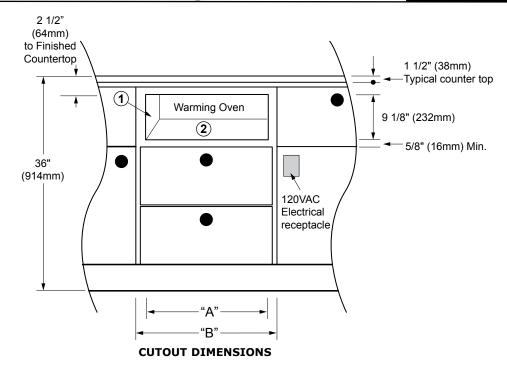


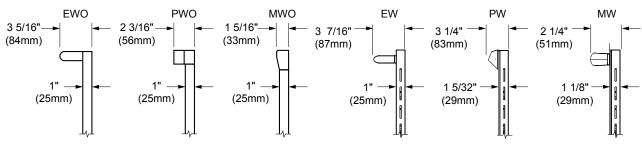
091605

24", 27", 30", 36" Wide, Warming Ovens

1/2

PLANNING GUIDE





HANDLE DIMENSIONS

Models	Dedicated Circuit Required	Total Connected Load	Approximate Shipping Weight
24"	120VAC, 60Hz, 15A (Breaker)	0.5kW (4A)	70 lbs.
27"			73 lbs.
30"			76 lbs.
36"		0.8kW (6.5A)	90 lbs.

NOTES:

- 1. 24" (610mm) minimum cabinet depth.
- 2. 3/4" (19mm) support platform (flush with cutout).
- 3. 1/8" (3mm) minimum clearance from appliance to adjacent cabinet doors/drawers.
- 4. See the Combination Installation (CI) Section if installing with a wall oven, microwave, or cooktop.
- 5. For stacked warming ovens, see Cl.20.

Models	"A" Cabinet Cutout Width	"B" Min. Cabinet Width
24"	22 1/2" (572mm)	24 1/4" (616mm)
27"	25 1/2" (649mm)	27 1/4" (692mm)
30"	25 1/2" (648mm)	30 1/4" (768mm)
36"	34 3/8" (873mm)	36 1/4" (921mm)

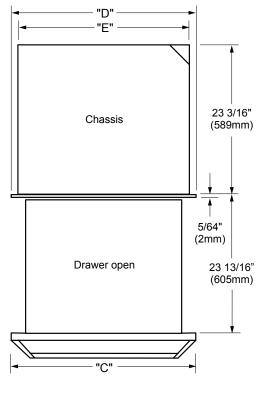
Web: http://www.dacor.com Corporate Phone: 800-793-0093

EW, EWO, MW, MWO, PW, & PWO **Warming Ovens**

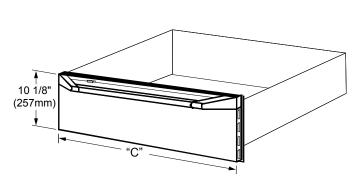


24", 27", 30", 36" Wide, **Warming Ovens** 072905

PLANNING GUIDE 2/2

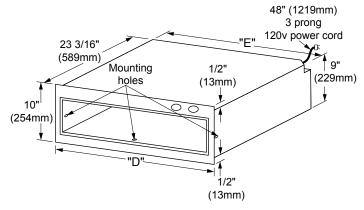


TOP VIEW





(View with Drawer Removed)



OVERALL CHASSIS DIMENSIONS (Chassis View Without Drawer)

Models	"C" Drawer Face Width	"D" Chassis Face Width	"E" Chassis Width	Oven Overlays
24"	23 15/16" (608mm)	23 5/8" (600mm)	22 3/16" (564mm)	
27"	26 15/16" (684mm)	26 5/8" (676mm)	25 3/16" (640mm)	3/4" (19mm) Each Side; 1/2" (13mm) Top; 1/2" (13mm) Bottom
30"	29 15/16" (760mm)	29 5/8" (752mm)	25 3/16 (64011111)	
36"	35 15/16" (913mm)	35 11/16" (906mm)	34 1/4" (870mm)	. ,

Web: http://www.dacor.com Corporate Phone: 800-793-0093