# AZ29E12DAC

# GE Zoneline® Deluxe Series Cooling and Electric Heat Unit

# Dimensions and Installation Information (in inches) Electrical Wiring

All wiring, including installation of receptacle, must be made in accordance with local electrical codes and regulations.

**Note:** Aluminum wiring may pose special problems – consult a aualified electrician.

## **Grille Options**

Stamped Aluminum Grille - RAG60

Exterior Architectural Louvers Durable Polycarbonate:

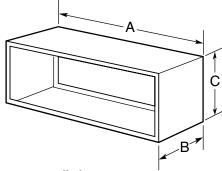
RAG61 (Beige) RAG63 (Bittersweet)

RAG62 (Maple) RAG67 (Extruded Aluminum)

#### **Retrofit Kits:**

RAK901L – Wall Case Insulation for use with heat pumps. RAK40 – Deflector Kit to adapt chassis for use with existing exterior architectural louvered grilles.

### **Wall Case Dimensions**



#### **RAB71 Wall Sleeve**

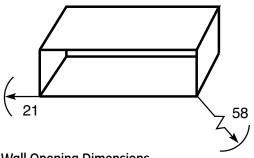
Heavy-gauge galvanized steel, with insulation. A -42" B -13-3/4" C -16"

#### **RAB77 Wall Sleeve**

Molded SMC fiberglass-reinforced polyester compound.

A - 42-1/8", B- 13-7/8", C - 16-1/4

#### Maximum Cord Extension (in inches)



**Wall Opening Dimensions** 

Add  $^1$ /4" to A and C dimensions for all cut-out size. RAB71 16-1/4" Min. H x 42-1/4" Min. W RAB71 available in 16", 24", 28" and 31" depths RAB77 16-1/2" Min. H x 42-3/8" Min. W

### **Ducted Applications**

2900 and 3900 series can be used with ductwork to heat or cool more than one room. RAK6052 Duct Adaptor is applied to top of case over air discharge/RAK601 Duct Extension is applied to right or left of adaptor. Locally fabricated ductwork may be added to extend to maximum recommended distance of 15 feet.

#### **Electrical Connection**

230/208 volt units may be plugged into a receptacle. 265 volt units are provided with a junction box and require direct connection. (NEC Requires 265V Direct Connection) See Architects and Engineers Design Data Manual for electrical connection information including use of sub-base for direct connected units. Installation must comply with local electrical codes and regulations.

### Power Connection kits required on all Zoneline chassis.

For answers to your Monogram,® GE Profile™ or GE® appliance questions, visit our website at ge.com or call GE Answer Center® service, 800 626 2000

230/208 Volt Line Cord Connected Units						
Line Cord Kit	Electric Heat (Btuh)	Electric Heater Watts	Electric Heat Amps	Min. Circuit Protection (Amps)		
RAK3153	8,600/7,100	2,550/2,090	11.6/10.6	15		
RAK3203	11,700/9,600	3,450/2,820	15.5/14.1	20		
RAK3303	17,000/13,900	5,000/4,090	22.3/20.3	30		

230/208 Volt Sub-Base Connected Units						
Sub-Base	Electric Heat (Btuh)	Electric Heater Watts	Electric Heat Amps	Min. Circuit Protection (Amps)		
RAK204D15P	8,600/7,100	2,550/2,090	11.6/10.6	15		
RAK204D20P	11,700/9,600	3,450/2,820	15.5/14.1	20		
RAK204D30P	17,000/13,900	5,000/4,090	22.3/20.3	30		




# AZ29E12DAC

# GE Zoneline® Deluxe Series Cooling and Electric Heat Unit

## **Features and Benefits**

- 11,800/11,500 BTUH (Cooling)
- 11.5/11.5 E.E.R.
- Electronic Touch Controls with LED Display
- 3.6 Dehumidification (pts/hr)
- 290/240 CFM Indoor Fan (High/Low)
- 75/45 Vent CFM
- Electronic 7-Step Temperature Limiting To Prevent Overcooling or Overheating of Room
- Heat Sentinel
- 29 Sound Transmission Class (STC)
- Corrosion Treated
- Warm Grey Beige



For answers to your Monogram,® GE Profile™ or GE® appliance questions, visit our website at ge.com or call GE Answer Center® service, 800,626,2000.

