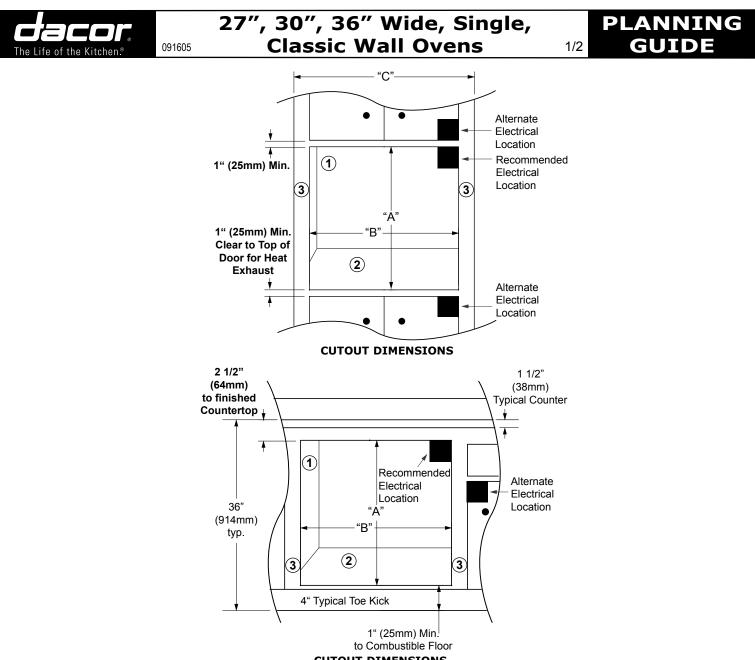
ECS, MCS, & PCS



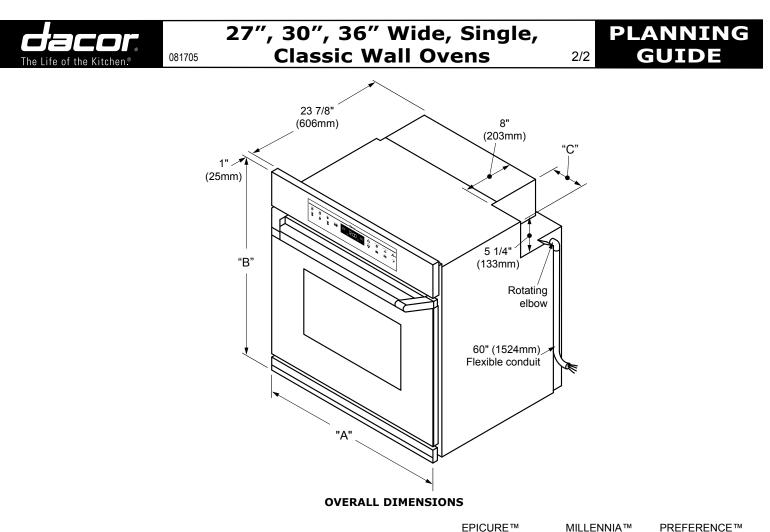
CUTOUT DIMENSIONS INSTALLED UNDER-COUNTER

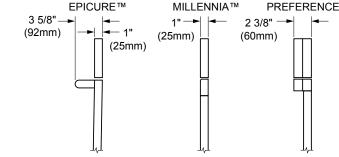
Models	"A" Cutout Height	"B" Cutout Width	"C" Min. Cabinet Width	Oven Overlays	
27"	27.2/0° (COEmm)	25 1/2" (648mm)	27" (686mm)		
30"	27 3/8" (695mm)	28 1/2" (724mm)	30" (762mm)	3/4" (19mm) Each Side; 15/16" (24mm) Top; 1/16" (1mm) Bottom	
36"	27 3/4" (705mm)	34 1/2" (876mm)	36" (914mm)		

NOTES:

- 1. 24" (610mm) minimum interior cabinet depth. Back of cabinet may need to be removed.
- 2. 3/4" (19mm) support platform (flush with cutout).
- 3. 1/8" (3mm) minimum clearance to adjacent cabinet doors/drawers.
- 4. Not approved in a stack configuration.
- 5. See the Combination Installation (CI) Section if installing with a microwave, cooktop, or downdraft.

ECS, MCS, & PCS



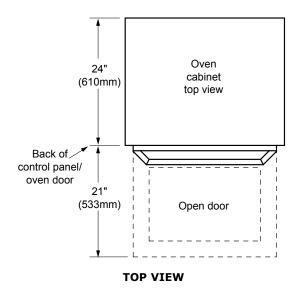


· · ·	±	h a
OVEN	HANDLE D	IMENSIONS

Models	Dedicated Circuit Required	Total Connected Load	Approximate Shipping Weight
27"	208/240VAC, 4-wire,	208VAC, 5.2kW (25A)/	240 lba
30"	60Hz, 30A (Breaker)	240VAC, ´ 5.2kW (22A)	240 lbs.
36"	240VAC, 4-wire, 60Hz, 30A (Breaker)	240VAC, 7.0kW (29A)	290 lbs.

Specifications are subject to change without notice. See installation instructions for additional details. **1.2**

Models	"A" Oven Width	"B" Overall Height	"C" Recess Width
27"	27" (686mm)	28 3/8" (721mm)	6 3/16" (157mm)
30"	30" (762mm)	20 3/0 (72 11111)	
36"	36" (914mm)	28 1/8" (714mm)	8 3/16" (208mm)



Web: http://www.Dacor.com Corporate Phone: 800-793-0093