ED24, ID24, MDH24, MDV24, PD24

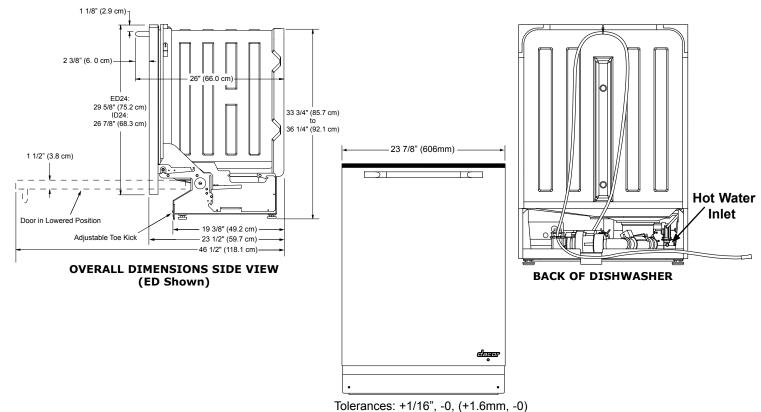


0628/07

24" Wide Dishwashers

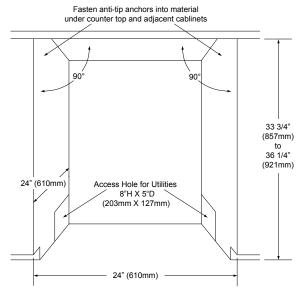
1/2

PLANNING GUIDE



unless otherwise stated
DIMENSIONS
FRONT VIEW WITH DOOR CLOSED
(ED Shown)

Model No.	Dedicated Circuit Required	Water Pressure	Water Temperature
ED24, ID24, MDH24, MDV24, PD24	120VAC, 60Hz, 15A (Breaker)	20 to 120 psi (138 - 827 kPa)	120°F, minimum



CUT-OUT FRONT VIEW

Min. Countertop 25" (635mm)

CABINET INSTALLATION SIDE VIEW

Specifications are subject to change without notice. See installation instructions for additional details.

ED24, ID24, MDH24, MDV24, PD24

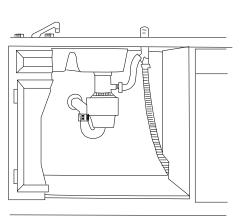


06/26/07

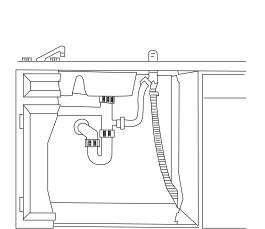
24" Wide Dishwashers

2/2

PLANNING GUIDE



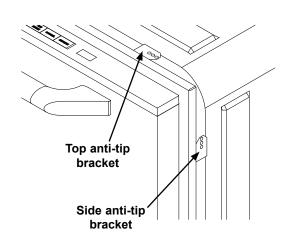
INSTALLATION WITH AIR GAP AND DISPOSAL

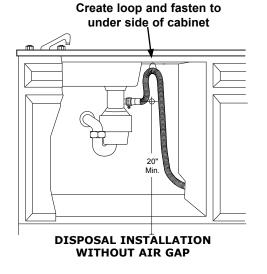


INSTALLATION WITH AIR GAP AND WASTE TEE

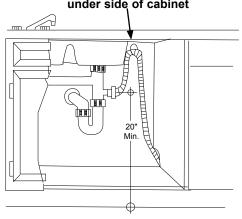
Web: http://www.Dacor.com

Corporate Phone: 800-793-0093



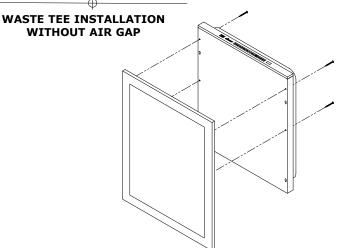


Create loop and fasten to under side of cabinet



1/2" (13mm) 6 7/8" (175mm) , ← 7/16" (11mm) (457mm) **CUSTOM PANEL HOLE ALIGNMENT**

(MODEL ID ONLY)



CUSTOM PANEL INSTALLATION (ID24 ONLY)

Model No.	Width	Maximum Height	Minimum Thicknes	Maximum Thickness
ID24	23 7/8" (606mm)	30" (762mm)	5/8" (16mm)	3/4" (19mm)

CUSTOM PANEL OVERALL DIMENSIONS (ID MODEL ONLY)

Specifications are subject to change without notice. See installation instructions for additional details.