PERFORMANCE SERIES







MODELS AVAILABLE:

Built In Models:

(52" built in grill + 2 rotisserie burners + 3 lights + 3 SS W-burners + 1 Infrared-Zone Burner) • PSQ52RBI

Cart Models:

(52" grill on cart + 1 rotisserie burner + 3 lights + 3 SS W-burners + 1 Infrared-Zone Burner) • PSQ52RC

FORM:

- Finest 304 Stainless Steel
 All Seamless Construction
- Chrome Plated Knobs, End Caps, Towel Rack

- FEATURES:
 25,000 BTU "W" Shaped SS Burners
- 25,000 BTU Infrared Zone Burner
- 15,000 BTU Flush Mounted Rotisserie Burner
- 30, 000BTU Total Sealed Double Side Burner
 20 Watt Built in Halogen Lights
- Rapid Fire Electronic Ignition System
- SS Wave Shaped Radiant System Reduces Flare-Ups
 SS "Grease Channeling Design" Grates
 50 LB Capacity Rotisserie Motor

- Double-lined Hood Minimizes Discoloration
- Drip Pan Tray on Rollers w/ Internal Spill Trays
 Built Ins and Cart Models Available
- Available in LP or Natural Gas



52" W/ ALL GRILL

MODEL #	BUILT IN	CART MODEL		
MODEL#	PSQ52RBI	PSQ52RC		
GRILLING AREA (Sq. In)	896	896		
GRILL BURNERS	3 @ 25,000 BTUS EA	3 @ 25,000 BTUS EA		
INFRARED SEAR-ZONE	1 @ 25,000 BTUS	1 @ 25,000 BTUS		
INFRARED ROTISSERIE BURNER	2 @ 15,000 BTUS	2 @ 15,000 BTUS		
SS V-CHANNEL GRATES W/ GREASE REDUCTION SYSTEM	STANDARD	STANDARD		
INTEGRATED NITE-LIGHTS	3	3		
INTEGRATED DOUBLE SIDE BURNER	N/A	N/A		
DOUBLE LINED/ REINFORCED HOOD	YES	YES		
SEAMLESS CONSTRUCTION	YES	YES		
DRIP PAN ON ROLLERS	YES	YES		
CART WITH STORAGE DRAWERS	N/A	YES		
TOTAL BTUS	130,000	130,000		

000100	PSQ52RC
360 LBS	520 LBS
120V 60HZ	120V 60HZ
TRANSFORMER BOX INCLUDED	TRANSFORMER BOX INCLUDED
1/2" NPT male w/ 3/8"	
Flare adaptor	
Operational Pressure	
4.0" W.C.	
1/2" NPT male w/ 3/8"	
Flare adaptor	
LP Hose with Quick	
Disconnect	
Operational Pressure	
11.0" W.C.	
	TRANSFORMER BOX INCLUDED 1/2" NPT male w/ 3/8" Flare adaptor Operational Pressure 4.0" W.C. 1/2" NPT male w/ 3/8" Flare adaptor LP Hose with Quick Disconnect Operational Pressure

ORDERING INSTRUCTIONS

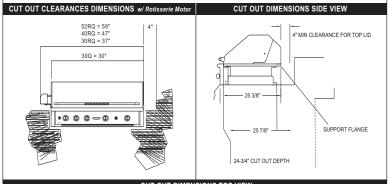
Please specify LP or Natural Gas when ordering

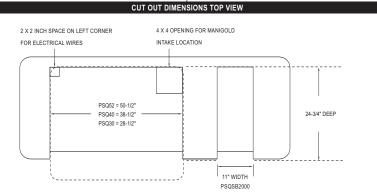
AVAILABLE ACCESSORIES

- SS Griddle Plate
 Birch Wood Chopping Boards
- · SS Smoker Box
- Vinyl Covers
 Access Doors
 SS Utensil Hooks
- · Built In Double Side Burner
- 24" Built In Wok
 Insulated Jackets for combustible Island Enclosures
 Conversion Kits LP and NG
- DO NOT build grilling island under combustible materials.
 DO NOT leave a lit grill unattended.
- · For outdoor use only! Use only in well ventilated areas

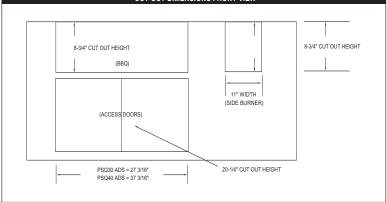
- · A LIFETIME WARRANTY covers all stainless steel components against manufacturing defects. This excludes discoloration or surface corrosion resulting from improper use and/or failure to follow proper maintenance and care instructions found in the use and care guide.
- 5 YEAR WARRANTY covers infrared grill burner and rotisserie burner
- 2 YEAR WARRANTY covers the radiant plates.
- 1 YEAR FULL WARRANTY (parts and Labor) covers the
- Please see the use and care guide for comprehensive warranty information.

STANDARD ISLAND CUT OUT DIMENSIONS

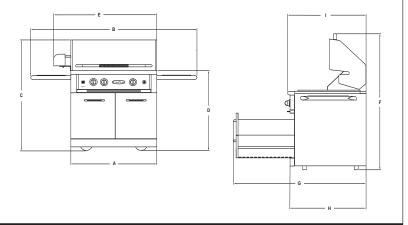




CUT OUT DIMENSIONS FRONT VIEW



MODEL#	COOKING AREA IN SQ. IN.	Α	В	С	D	Е	F	G	Н	I I
PSQ52RC	896	52	88	49	36	59	63	52	28	28.25
PSQ52RCSB	680	52	88	49	36	59	63	52	28	28.25
PSQ40RC	680	40	76	49	36	47	63	52	28	28.25
PSQ40RBI	680	40	76	49	36	47	63	52	28	28.25
PSQ30RC	500	30	66	49	36	37	63	52	28	28.25
PSQ30ZRC	500	30	66	49	36	37	63	52	28	28.25
PSQ30RBI	500	30	66	49	36	37	63	52	28	28.25
PSQ30ZRBI	500	30	66	49	36	37	63	52	28	28.25







THE POWER OF PERFORMANCE

13211 Florence Ave. • Santa Fe Springs • CA • 90670 • USA

Toll free: 866-402-4600 • Main: 562-903-1168 • Fax: 562-903-1167 • Email: customerservice@capital-cooking.com • Website: www.capital-cooking.com