



24" DishDrawer Dishwasher



DD224-P5 24" Double DishDrawer (as shown)

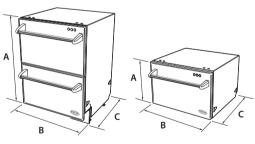
Powerful and efficient. Choose from nine distinct cycles, including four energy-saving Eco Options, for maximum flexibility. Handy door controls and a concealed control panel give you the ease of one-touch programming. Detergent dissolves immediately, thanks to our flow-through dispenser. The final rinse is a germ-fighting 163°F. When it comes time to dry, the fan dry turns on the muscle. Yet, everything happens at a whisper.

ADDITIONAL FEATURES:

- 9 cycles for any type of load
- Integrated one-touch controls
- EnergyStar® approved (double model)
- Eco Option shortens every aspect of the cycle
- Water-conserving—as low as 2.4 gallons per drawer
- Variable water pressures



DishDrawer Dimensions:

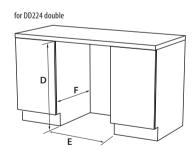


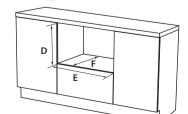
- A) 16-1/32" (single) 32-3/16 to 34-5/32" (double)
- B) 23-7/16"
- c) 22-7/16"
- D) 16-1/8" (single) 32-5/16 to 34-1/4" (double)
- E) 23-5/8"
- F) 22-7/8"

NOTE: These dimensions are a guide only, Please see installation instructions for complete cut-out and installation requirements.

DishDrawer	Single (with Pro handle)	Double (with Pro handle)
MODEL NUMBER	DD124-P5	DD224-P5
INDEPENDENT DRAWERS	1	2
WASH CYCLE	9	9
ECO OPTION ON ALL CYCLES (except Fast Cycle)	~	V
RINSE ONLY OPTION	V	V
QUIET FAN DRY	V	V
CONCEALED WASH CYCLE CONTROLS	V	V
UNIQUE FLOW-THROUGH DETERGENT DISPENSER	V	V
ADJUSTABLE RACKS	V	V
CONTROL KEY LOCK AND DRAWER LOCK	V	V
DELAY START OPTION	V	V
CAPACITY PER DRAWER (formal place settings)	6	6

DishDrawer Cabinet Preparation:





Power Requirements:

- > 120V 60Hz
- > 3-strand wire
- > 15 amp circuit

for DD124 single